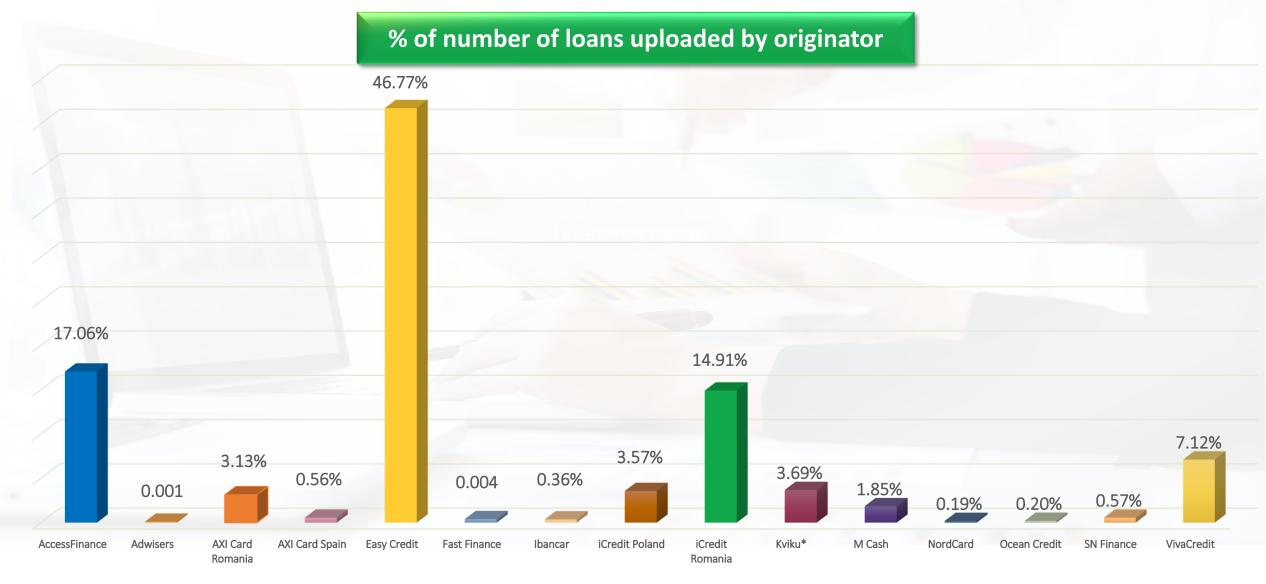


Yearly Portfolio 2022



| | number/amount Growth compar- to last year | |
|---|--|--------------|
| Deposited funds | | ✓ 33.45 % |
| Received bonuses | 115 037 | -13.67 % |
| Paid interest | 2 559 861 euro | 42.54 % |
| Total invested amount | 334 498 720 euro | 40.28 % |
| Sum of the listed loans on primary market | 122 288 975 euro | 0.79 % |
| Number of listed loans on primary market | 415 190 | 22.25 % |
| Number of investors on the platform | 34 593 | 19 % |

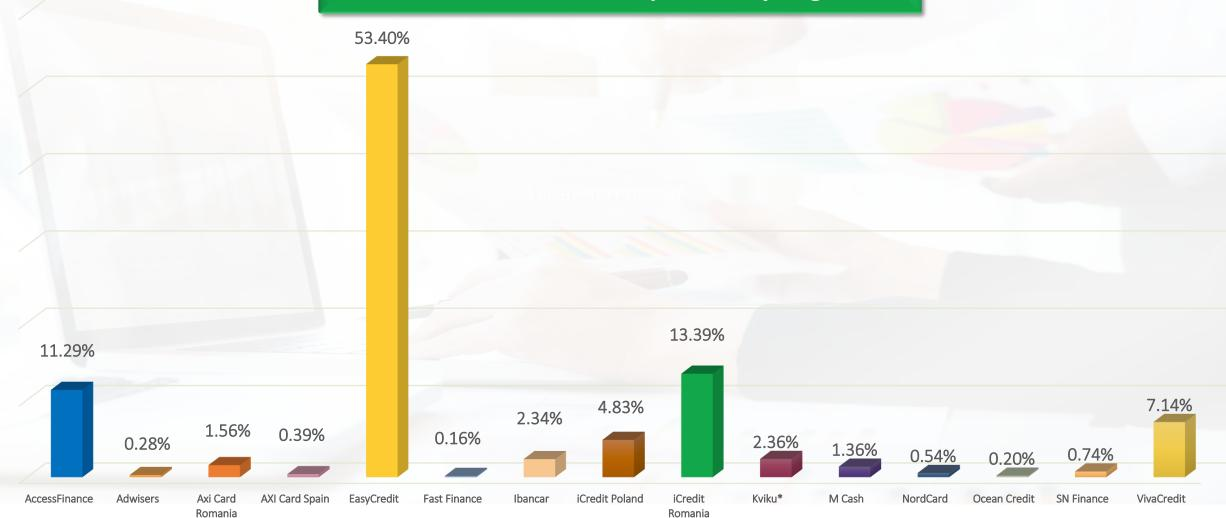
Primary market



* There are no loans by this originator at the moment due to the sanctions as a result of the geopolitical conflict.

Primary market

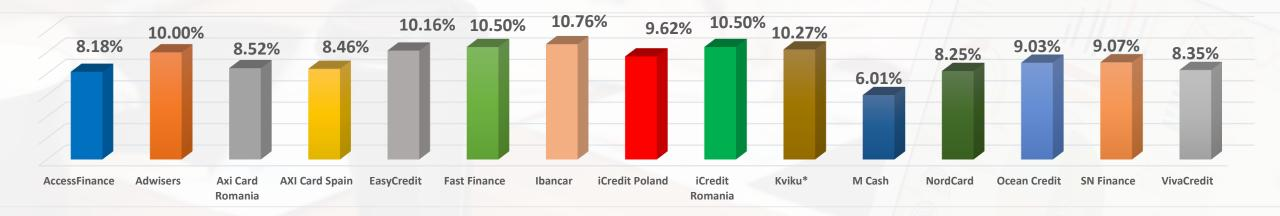




* There are no loans by this originator at the moment due to the sanctions as a result of the geopolitical conflict.

Primary market

Average rate of return of loans uploaded by originator



% of loans uploaded by buy-back guarantee

% of loans uploaded by risk class



* There are no loans by this originator at the moment due to the sanctions as a result of the geopolitical conflict.