VIVA CREDIT LTD Performance 2020/2021 (All amounts are presented in thousands of BGN)





#### **Company Profile**

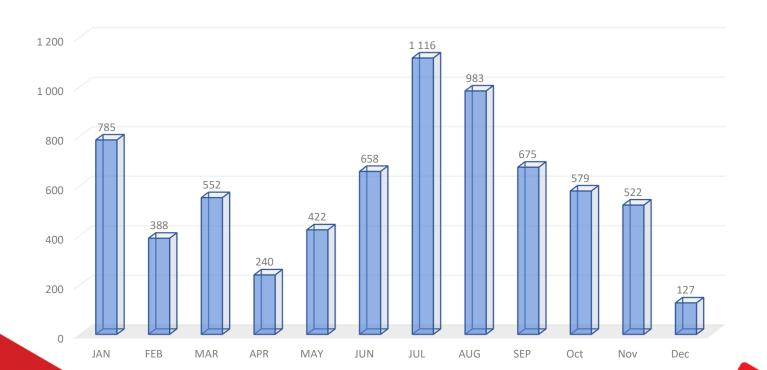




#### 2020 in figures

## **Profit (before tax profit) 2020**

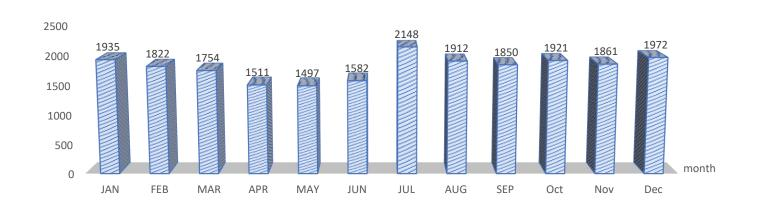
In 2020, Viva Credit had a total gross profit of BGN 7M.





#### Operating revenues in 2020

In 2020, operating revenues (revenues from interest, fees and commissions) amounted to BGN 21.8M.

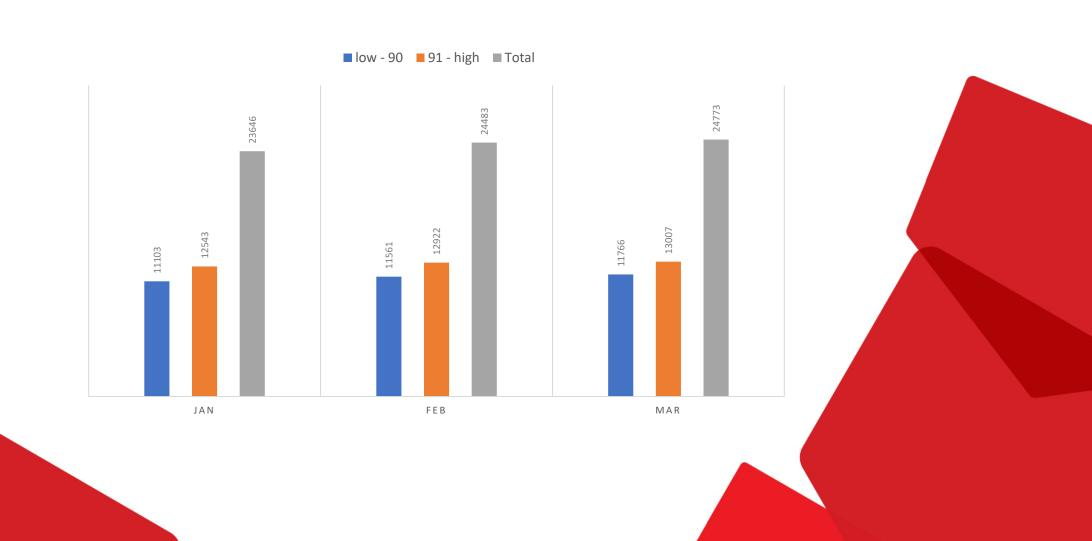




# Q1 2021- main financial and business indicators



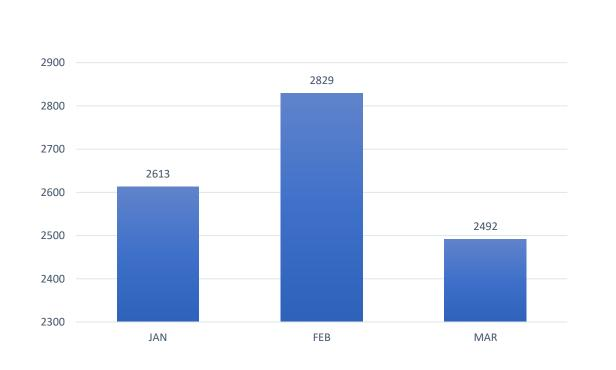
# Credit Delays in 2021





#### Value of Principals Sold in 2021 period

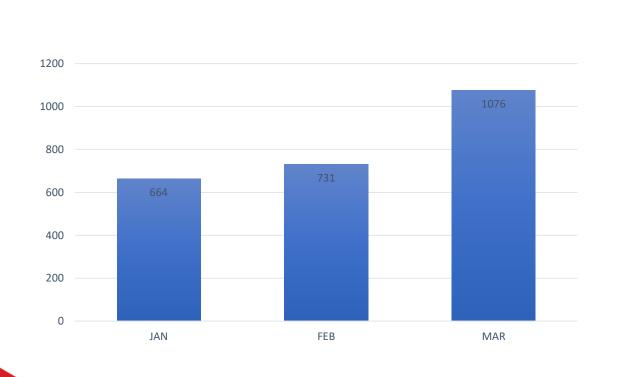
• The company is keeping the line of regular analysis and updating of scoring models for creditworthiness assessment and the value of principals sold was carefully selected.





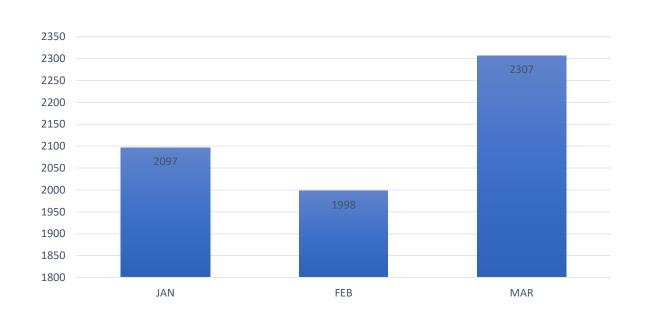
## Cash flow at the end of period / monthly 2021

• The cash flow is very well managed.





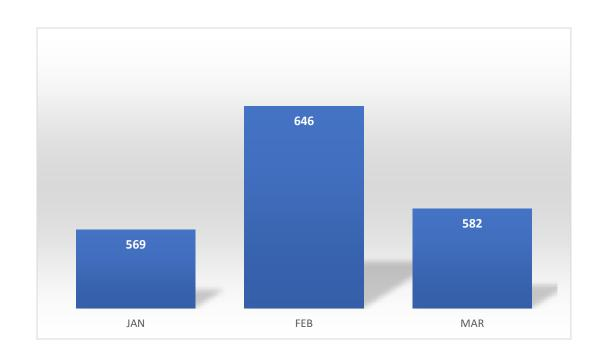
## Interest & similar Income in 2021 period





#### Monthly OPEX in 2021 period

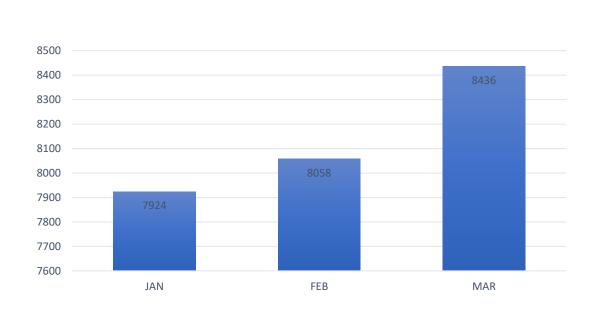
• In order to reduce the negative effects of COVID-19 since March 2020 a detailed re-budgeting was done in a very efficient manner and therefore the real cost was very well optimized.





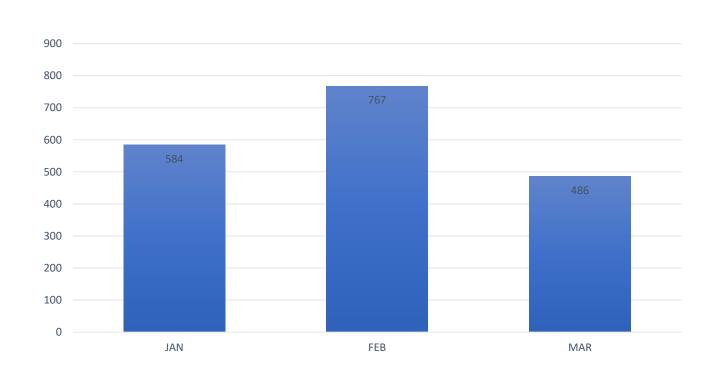
#### Monthly Impairments 2021

• During the third wave of COVID-19 we see the increase in impairments.





## Profit (before tax profit) 2021



# To contact us:



Head office Blvd. 28, Jawaharlal Nehru Office 73G, 1324 Sofia, Bulgaria office@vivacredit.bg www.vivacredit.bg 0700 45 245